

DS-3E1310P-EI/M 8 Port Fast Ethernet Smart PoE Switch



Smart managed switches are developed by Hikvision, featuring easy management and maintenance. You can easily deploy, monitor and expand your surveillance system anytime and anywhere with our software platforms. You can view the network topology, monitor the health of the network and receive device alarms in real time, which greatly reduces the cost of network operation and maintenance.

- 8 × 10/100 Mbps PoE ports,2 × Gigabit RJ45 port
- Total PoE Power Budget 60 W
- Support 802.1Q VLAN
- Support PoE watchdog to detect and restart the cameras that do not respond
- Support STP/RSTP Loop prevention
- Support cable detection to locate failure
- Up to 300 m Long Range PoE Transmission
- 6 kV Surge Protection



Specification

General		
Shell	Metal material	
Net Weight	0.54 kg (1.19 lb)	
Gross Weight	1.08 kg (2.38 lb)	
Dimensions (W × H × D)	217.6 mm × 27.6 mm × 108.5 mm (8.57" × 1.09" × 4.27")	
Operating Temperature	0 °C to 40 °C (32 °F to 104 °F)	
Storage Temperature	-40 °C to 85 °C (-40 °F to 185 °F)	
Operating Humidity	5% to 95% (no condensation)	
Relative Humidity	5% to 95% (no condensation)	
Power Supply	DC 54 V,1.2 A	
Installation Mode	Desk-Mounted, Wall-Mounted	
Max. Power Consumption	65 W	
Power Consumption in Idle	5 W	
Surge Protection	6 kV	
Network Parameters		
Ports	8 × 10/100 Mbps PoE port,2 × Gigabit RJ45 port	
MAC Address Table	4 K	
Switching Capacity	Whole-Device Performance: 9.6 Gbps	
Switching Capacity	Port Performance: 5.6 Gbps	
Packet Forwarding Rate	Whole-Device Performance: 7.14 Mpps	
racket rorwarding Nate	Port Performance: 4.17 Mpps	
Internal Cache	2 Mbits	
PoE Power Supply		
PoE Standard	IEEE 802.3af,IEEE 802.3at	
PoE Power Pin	End-span: 1/2(-), 3/6(+)	
PoE Port	PoE: Ports 1 to 8	
Max. Port Power	30 W	
PoE Power Budget	60 W	
Software Function		
Long Range	Ports 1 to 8: up to 300 m.	
Long Hange	Long range performance may vary depend on camera model or cable condition.	
	Ports 1 to 8: port isolation mode to improve network security	
Port Isolation	Ports in an isolation group cannot communicate with each other, but they can	
	communicate with ports outside the isolation group.	
PoE Watchdog	Ports 1 to 8: auto detect and restart the cameras that do not respond.	
	Loop prevention is used to prevent the switching network from forming loops, which	
Loop Prevention	will seriously affect network communication. Disabled by default.	
Loop Frevention	Support 802.1D STP.	
	Suppport 802.1w RSTP.	
	VLAN is used for network scale planning and network health improvement.	
	Support 802.1Q.	
VLAN	Configurable VLAN ID from 1-4094.	
VLAN		
VLAIN	Support Trunk, Access port mode. Support Max. 4094 VLAN.	

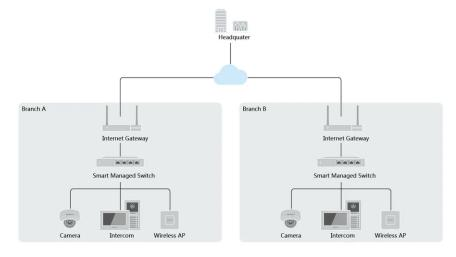


НРР	Support one-click activation and remote management via Hik-Partner Pro. Functions
	supported:
	1. Display the port rate.
	2. Display the port bandwidth utilization rate.
	3. Display the PoE power usage.
	4. Display topology information.
	5. Display the alarm status.
	6. Restart ports and devices.
	7. Enable port long-rage mode.
	8. Remotely upgrade the device.
System Maintenance	Support device management via web.
	Support DHCP Client. Enabled by default for dynamic assignment of management IP
	addresses.
	Support Super IP, which is a fixed IP address (10.180.190.200) for direct access.
	Support management via Hik-Central Pro.
	Support remote management via Hik-Partner Pro.
	Support cable detection.
	Supports 802.1ab LLDP for peer device discovery.
	Support port mirroring for fault locating.
Approval	
EMC	CE-EMC (EN 55032: 2015+A11: 2020, EN IEC 61000-3-2: 2019, EN 61000-3-3: 2013+A1:
	2019, EN 50130-4: 2011+A1: 2014, EN 55035: 2017+A11: 2020)
Safety	CB (AMD1:2009, AMD2:2013, IEC 62368-1: 2014 (Second Edition), CE-LVD (EN
	62368-1: 2014+A11: 2017)
Chemistry	CE-RoHS (2011/65/EU); WEEE (2012/19/EU); Reach (Regulation (EC) No.1907/2006)

Available Model

DS-3E1310P-EI/M

Typical Application

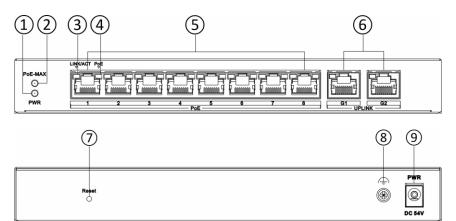




Physical Interface

Front Panel

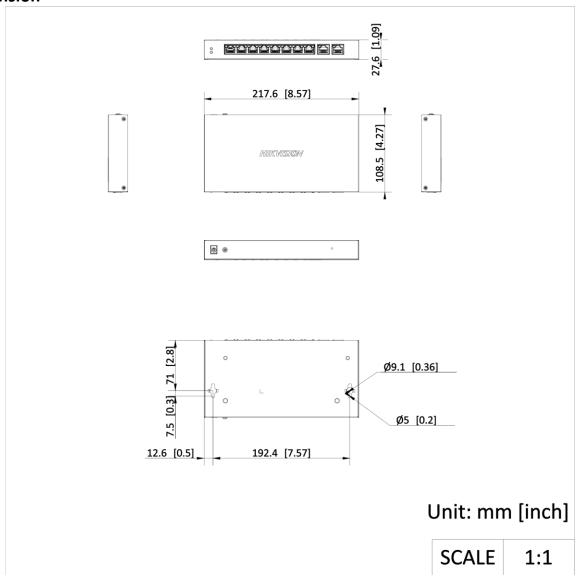
Rear Panel



No.	Indicator/Port	Description
PWR Indicator	Solid on: The switch is powered on normally.	
	F VVN IIIUICALUI	Unlit: No power supply is connected or power supply is abnormal.
2	PoE-MAX Indicator	 Solid on/Flashing: The output power of the switch is about to reach or has reached the upper limit. The power supply may be abnormal if more devices are connected. Unlit: The switch does not supply power to a powered device (PD), or supplies power to a PD normally and its output power does not reach the upper limit. Note: The PoE-MAX indicator will be unlit in 5 seconds after the output power of the switch returns to normal.
3	LINK/ACT Indicator	 Solid on: The port is connected. Flashing: The port is transmitting data. Unlit: The port is disconnected or connection is abnormal.
4	PoE Indicator	 Solid on: The switch supplies power to a PD normally. Unlit: The switch is disconnected from a PD or power supply is abnormal.
(5)	10/100 Mbps PoE RJ45 Port	Used for connection to a PD via a network cable.
6	Gigabit RJ45 Port	Used for connection to another device via a network cable.
7	Reset Button	Press and hold the reset button for about 5 seconds to restore all the configurations of the switch to default settings.
8	Grounding Terminal	Used for connection to the grounding cable to protect the switch from lightning.
9	Power Supply	Use the attached power adapter and power cord to connect the switch to a socket.



Dimension



Headquarters

No.555 Qianmo Road, Binjiang District, Hangzhou 310051, China T+86-571-8807-5998 www.hikvision.com

Follow us on social media to get the latest product and solution information.





HikvisionHQ



HikvisionHQ





